




2024

# KLX<sup>®</sup>300



MSRP  
**\$6,199 - \$6,399**

-  LIME GREEN
-  BATTLE GRAY
-  CYPHER CAMO GRAY (MATTE)



| POWER                           |   | Front Brakes                                     | Single 250mm petal disc with a dual-piston caliper |
|---------------------------------|---|--|--|
| Engine                          | 4-stroke single, DOHC, liquid-cooled  | Rear Brakes                                      | Single 240mm petal disc with single-piston caliper |
| Displacement                    | 292cc   | DETAILS  |  |
| Bore x Stroke                   | 78.0 x 61.2mm   |  |  |
| Compression Ratio               | 11.1:1  |  |  |
| Fuel System                     | DFI <sup>®</sup> with 34mm Keihin throttle body   |  |  |
| Ignition                        | CDI   |  |  |
| Transmission                    | 6-speed, return shift with wet multi-disc manual clutch   |  |  |
| Final Drive                     | Chain   |  |  |
| PERFORMANCE                     |   | Frame Type                                       | Tubular, Semi Double Cradle                        |
| Front Suspension / Wheel Travel | 43mm inverted cartridge fork with adjustable compression damping /10.0 in   | Rake/Trail                                       | 26.7° /4.2 in                                      |
| Rear Suspension / Wheel Travel  | Uni-Trak <sup>®</sup> gas charged shock with piggyback reservoir with adjustable compression, rebound damping and spring preload/9.1 in | Overall Length                                   | 85.6 in  |
| Front Tire                      | 3.00 x 21   | Overall Width                                    | 32.3 in  |
| Rear Tire                       | 4.6 x 18  | Overall Height                                   | 46.7 in  |
|                                 |   | Ground Clearance                                 | 10.8 in  |
|                                 |   | Seat Height                                      | 35.2 in  |
|                                 |   | Curb Weight                                      | 302.1 lb*  |
|                                 |   | Fuel Capacity                                    | 2.0 gal  |
|                                 |   | Wheelbase  | 56.7 in  |
|                                 |   | Color Choices                                    | Lime Green, Battle Gray, Cypher Camo Gray (Matte)  |
|                                 |   | Warranty   | 12 Month Limited Warranty                          |
|                                 |   | Kawasaki Protection Plus <sup>™</sup> (optional) | 12, 24, 36, or 48 months                           |

Scan with camera to view videos, key features and more.



\*Curb weight includes all necessary materials and fluids to operate correctly, full tank of fuel (more than 90 percent capacity) and tool kit (if supplied). KAWASAKI CARES: Read Owner's Manual and all on-product warnings. Always wear a helmet, eye protection and proper apparel. Never ride under the influence of drugs or alcohol. Adhere to the maintenance schedule in your Owner's Manual. ©2024 Kawasaki Motors Corp., U.S.A. Specifications subject to change. Visit [Kawasaki.com](https://www.kawasaki.com) for full product details.