




2024
KLX[®]300



MSRP
\$5,449 - \$5,649

-  LIME GREEN
-  BATTLE GRAY
-  CYPHER CAMO GRAY (MATTE)



POWER		Rear Tire	4.6 x 18
Engine	4-stroke single, DOHC, liquid-cooled	Front Brakes	Single 250mm petal disc with a dual-piston caliper
Displacement	292cc	Rear Brakes	Single 240mm petal disc with single-piston caliper
Bore x Stroke	78.0 x 61.2mm	DETAILS	
Compression Ratio	11.1:1	Frame Type	Tubular, Semi Double Cradle
Fuel System	DFI [®] with 34mm Keihin throttle body	Rake/Trail	26.7° / 4.2 in
Ignition	CDI	Overall Length	85.6 in
Transmission	6-speed, return shift with wet multi-disc manual clutch	Overall Width	32.3 in
Final Drive	Chain	Overall Height	46.7 in
PERFORMANCE		Ground Clearance	10.8 in
Front Suspension / Wheel Travel	43mm inverted cartridge fork with adjustable compression damping /10.0 in	Seat Height	35.2 in
Rear Suspension / Wheel Travel	Uni-Trak [®] gas charged shock with piggyback reservoir with adjustable compression, rebound damping and spring preload/9.1 in	Curb Weight	302.1 lb*
Front Tire	3.00 x 21	Fuel Capacity	2.0 gal
		Wheelbase	56.7 in
		Color Choices	Lime Green, Battle Gray, Cypher Camo Gray (Matte)

Scan with camera
to view videos,
key features
and more.



*Curb weight includes all necessary materials and fluids to operate correctly, full tank of fuel (more than 90 percent capacity) and tool kit (if supplied). KAWASAKI CARES: Read Owner's Manual and all on-product warnings. Always wear a helmet, eye protection and proper apparel. Never ride under the influence of drugs or alcohol. Adhere to the maintenance schedule in your Owner's Manual. ©2025 Kawasaki Motors Corp., U.S.A. Specifications subject to change. Visit [Kawasaki.com](https://www.kawasaki.com) for full product details.